Monday September 24, 2012 (9.24.12)

1. Materials



Composition Book + Pen or Pencil



Student Planner

<u> 2. Agenda</u>				
<u>Minutes</u>	<u>Activity</u>			
5-7	Warm Up			
2	Homework			
5-7	PSAT Pass Out & Explanation			
1	Fiction Study Guide, Concept 3			
10-15	Activator / Organizer: Star Trek			
Remaining	The Wizard			

3. Special Announcements

• Congratulations to the **Team of the Week!** Check your **rubrics** for information on what separates a good from a great team.

Warm Up September 24, 2012 (9.24.12)

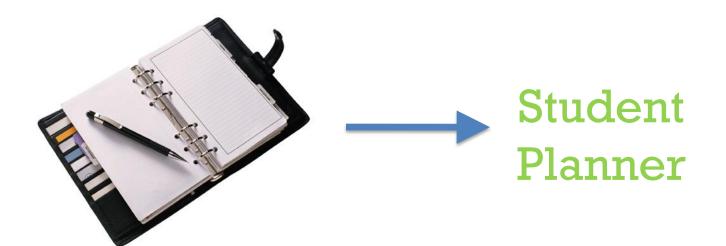
Volume-O: 0 (No Talking)

Time: 5 Minutes

Word Part of the Day: aster / astro: star

- 1. Write down the word part of the day and its definition. Now, brainstorm 3-5 words that contain that word part.
- 2. Choose of your words from #1; now draw / sketch a picture of that word that helps show its meaning.

Transition



Homework

Date Given	Assignment	Due Date
Monday 9.24	 Complete Weekly Reflection #5 Questions are now posted; you can preview them on Schoology. Make post Friday, Saturday, or Sunday 	Sunday 9.30 By 11:59 pm

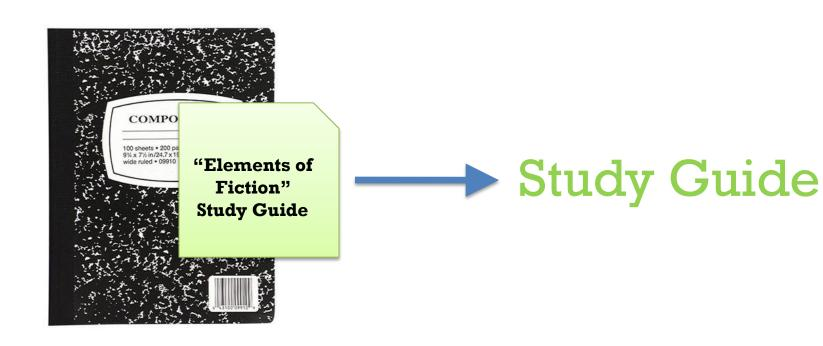
PSAT Handout / Explanation

Directions (Vol: 3):

- ☐ Pass out booklet
- ☐ Explain PSAT
- \square PSAT = Oct. 17



Transition



The BIG Question: What is essential for understandin

What is essential for understanding fiction?

Key Text(s): Short stories (in workbook)

Concept 1: Background & Purpose

1. How important are background and purpose when reading?

Concept 2: Plot & Setting

- 2. How are most stories structured?
- 3. What purpose does setting serve in a story?
- 4. How can setting impact the mood of a story?

<u>Vocabulary</u>

Plot, exposition, major/minor conflict, climax, resolution, internal vs. external conflicts, physical, temporal,

social settings

Vocabulary

Teams: Make Organizer

<u>Directions</u>	<u>(Vol: 1)</u>	:


- ☐ 45 seconds
- ☐ New page in notebook...make 2-column organizer & label columns

What I Saw What It Tells Me About That Character

Watch / Discuss Star Trek (2009)

Directions:

- ☐ Watch clips
- ☐ Aim for 2-3 entries from each clip



The Wizard

Directions:

- ☐ Volume-O: 0 (No Talking)
- ☐ Hampton will give instructions