<u>Friday</u> September 23, 2011 (9.23.11)

1. Materials



Composition Book + Pen or Pencil



Planner



HAMPTON Binder



Homework (Venice Travel Journal / Mercury Hill)



Grapes of Wrath (if applicable)

<u>2. Agenda</u>				
<u>Minutes</u>	<u>Activity</u>			
5-7	Warm Up			
2	Homework			
1	Language Use & Style SLM, Concept 4			
3	Notes: Your Take Home Exam			
20	Feedback Carousel in Teams			
Remaining	Work on Take Home Exam			

<u>3. Special Announcements</u>

Do not turn in homework until you are instructed to do so!

<u>Warm Up</u> September 23, 2011 (9.23.11)

Volume-O-Meter: 0 (No Talking) Time: 6 Minutes

Make sure to have out LL 6/7/8 for Hampton to grade!

- 1. Let's review yesterday...tell me about:
 - a) Rhetorical Devices
 - b) Restatement
 - c) Repetition
 - d) Parallelism
 - e) Allusion
 - f) Antithesis
 - g) Rhetorical Question(s)



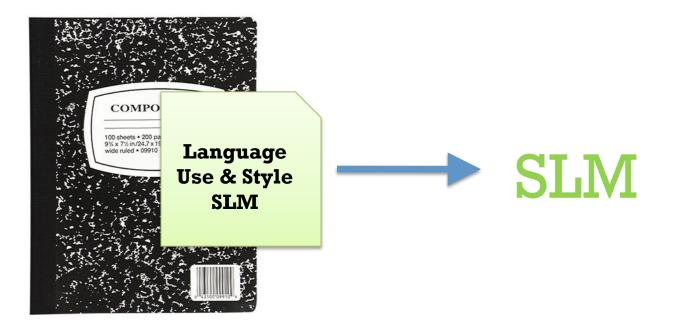


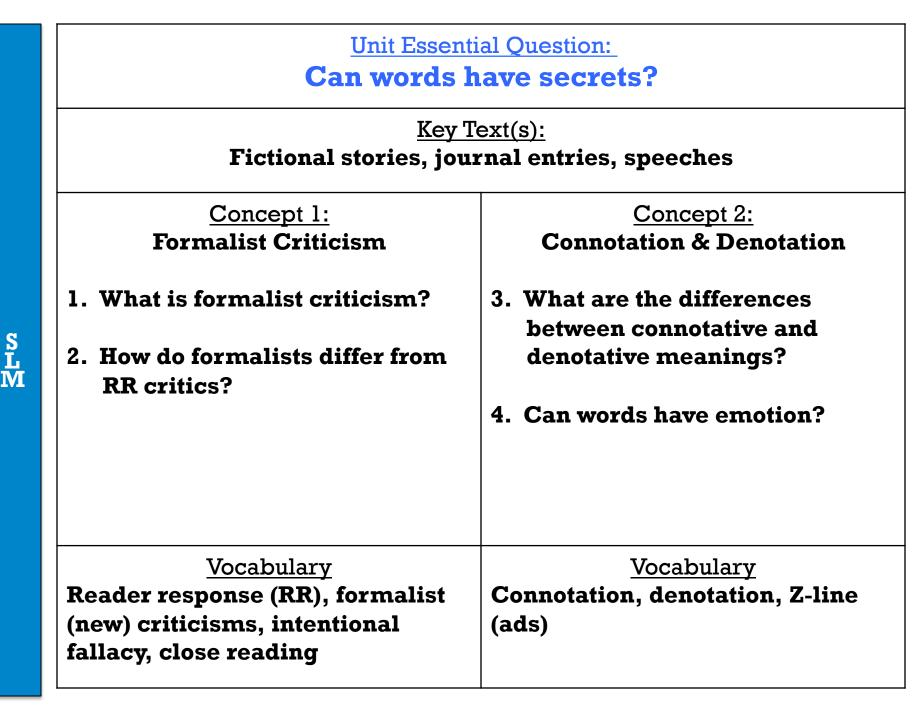
Homework

Date Given	Assignment	Rubric	Due Date
Friday 9.23	 Choose 1 passage from the 3 given in Unit 7, pgs. 1-6 Do Part A and B 	ADVANCED	Monday 9.26
Friday 9.23	 Bring your copy of <i>The Grapes of</i> <i>Wrath</i> if you have purchased one If not, they will be passed out on Monday. 	N/A	Monday 9.26

ASSIGNENT








	1
Concept 3:	<u>Concept 4:</u>
Descriptive & Figurative	Rhetorical Devices (Speeches)
Language	
	9. What are rhetorical devices
5. What is descriptive language	and what do they do?
and how does it work?	
6. What is figurative language	
and how does it work?	
and now does it work?	
7. How does language affect tone	
and mood?	
8. How can I use language on Part	
B?	
Vocabulary	Vocabulary
Diction, Adjectives, adverbs,	Restatement, repetition,
nouns, verbs, imagery, metaphor,	parallelism, rhetorical question,
simile, tone, mood,	allusion
personification, mimicry	

S L M





Your Take Home Exam

- Contains a:
 - Journal entry
 - Fictional ghost story
 - Speech by George Bush
- Done on Honor system
 - No use of notes, no discussing articles with other classmates, etc.
- Graded on advanced rubric, with feedback

Carousel Feedback

 Allows you to get feedback on your compositions, in addition to Hampton's!

Directions:

-] Volume-O: l (whisper)
- Papers move clockwise
- Give both compositions to clockwise partner
- Partner spends 5 minutes grading paper(s)
- Partner spends 1 minute discussing positives/negatives of your paper
- If your partner does not give you paper, instead work on Take Home Exam



Carousel Feedback

Directions:

- □ Volume-O: l (whisper)
- Papers move clockwise
- Give both compositions to clockwise partner
- Partner spends 5 minutes grading paper(s)
- Partner spends 1 minute discussing positives/ negatives of your paper
- If your partner does not give you paper, instead work on Take Home Exam

