Thursday, November 5, 2009

Required Materials

- pen/pencil
- 1 sheet of paper

Announcements

• N/A

Agenda

- 1. Word of the Day and Warm Up
- 2. Big Questions for the Week
- 3. Pass Out Graded Papers
- 4. Notes: Imagery
- 5. Final Poetry Project: The Poetic Anthology

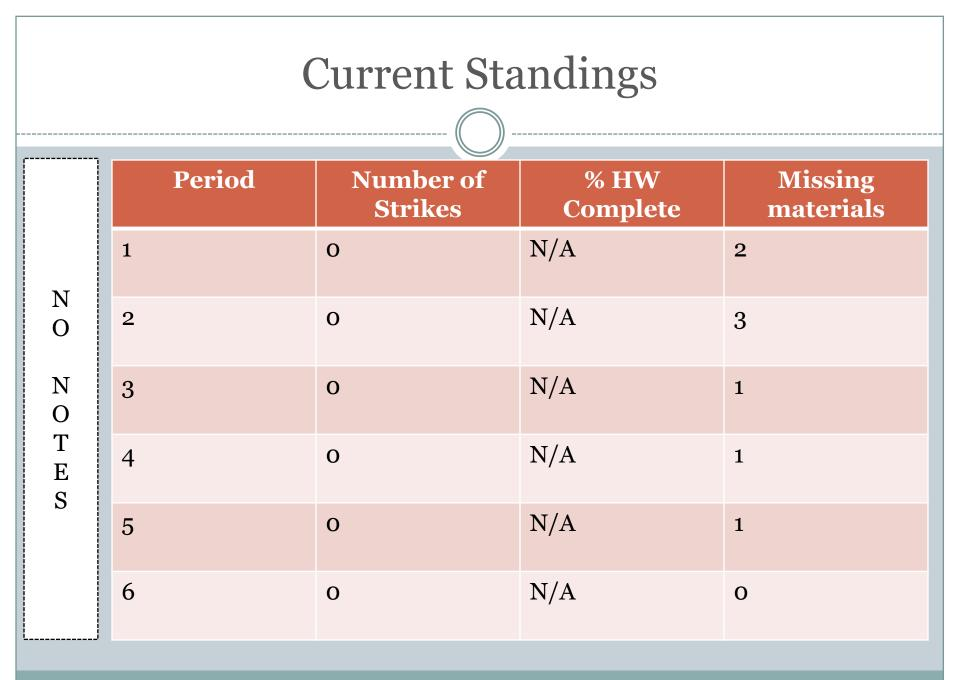
Warm Up: 11.05.2009 (5 min)

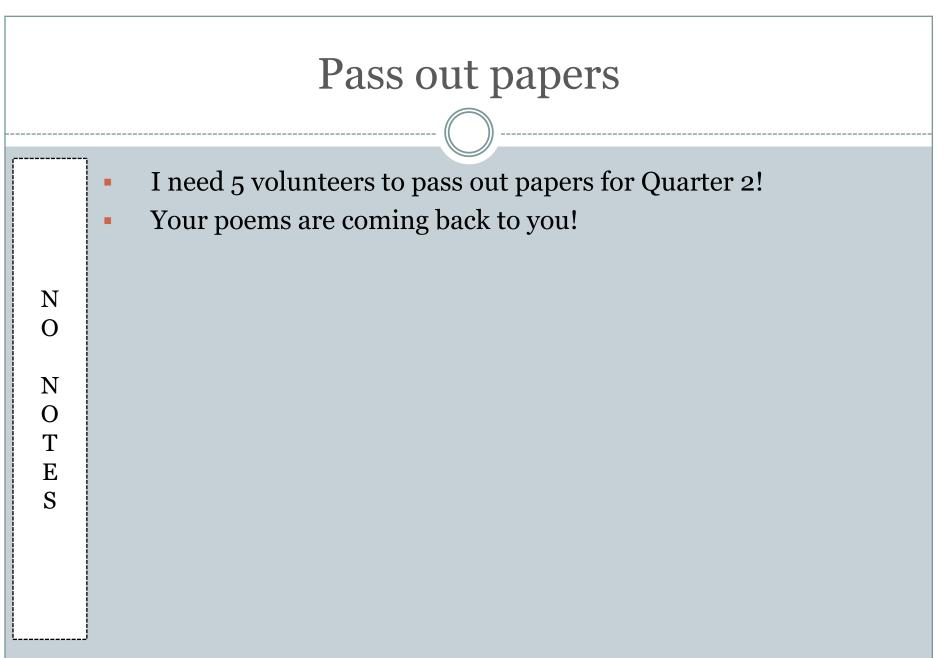
- WOD: code—a written statement of laws
- Warm Up:
 - 1. Use your notes from yesterday. What is an ode poem?

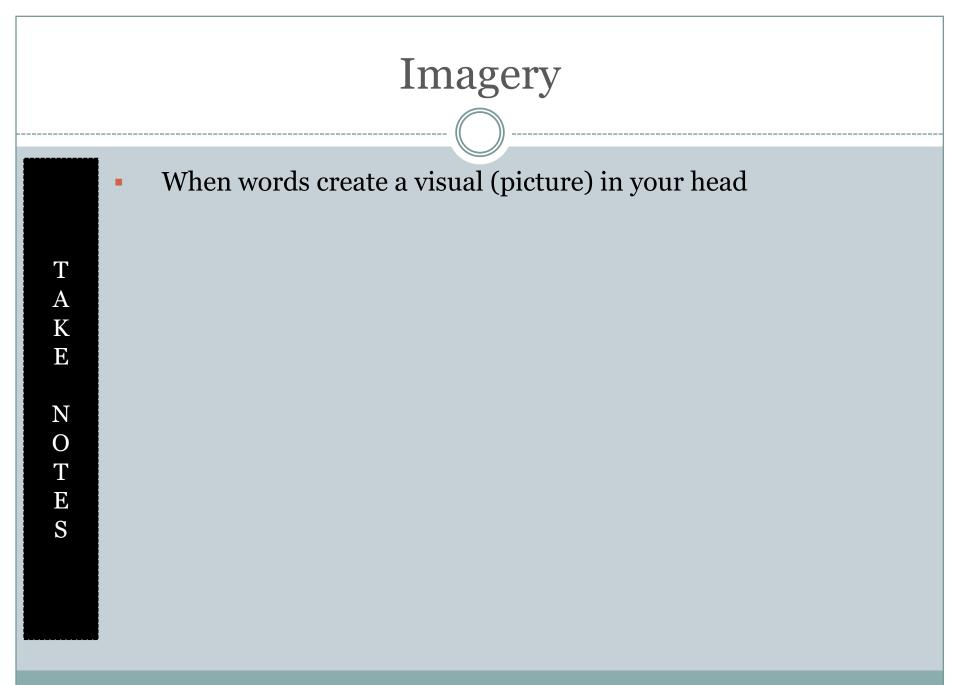
2. For the past two weeks we have worked on poems and poetry. On a scale of 1 to 10 (1=low, 10=high), rate your enjoyment of the poetry we've done. Explain your answer. Now, out of the types of poems you've written (narrative, emotive, visual/ekphrastic, sijo, metaphor, ode), which has been your favorite? Which has been your least favorite? Explain your answer.

"Big Questions" For The Week

- ✓ How can I write a Sijo poem?
- ✓ What is the difference between a metaphor and a simile?
- ✓ How can I write an "Ode" poem?
- □ How can I made my own Poetic Anthology?







Imagery

- The poems that you created have imagery in them.
- Example:

Ν

0

Ν

0

Т

E

S

Though small and made of rubber, you save my feet from hurting on the hot <u>pavement</u>.
Thank you, my shoe, for making me faster than I was before.

My <u>shoes</u> help me look fly so the <u>ladies</u> will come my way.



Final Poetry Project: The Poetic Anthology

- Today is your Poetic Anthology Project, your final assignment for our poetry unit.
- The Poetry Anthology is a chance for you to showcase your best poems by making a poster board with visuals.
- Top Prize = 100% on all quizzes for 2nd quarter!
 - 1 winner for each period

Ν

0

N O

Т

E

S

Directions

- Grab a poster board and some art supplies.
- Pick out 3 of your best poems (narrative, emotive, visual/ekphrastic, sijo, metaphor, ode, or any other poem that you've created at home or in school).
- □ If necessary, revise your poems.

Ν

0

Ν

0

Т

E

S

- □ Write your poems on your poster board.
- As you write your poems, think of imagery that your poems give you as you read them.
- Take this imagery and draw these visuals next to your poems. Be creative and showcase what you've learned!